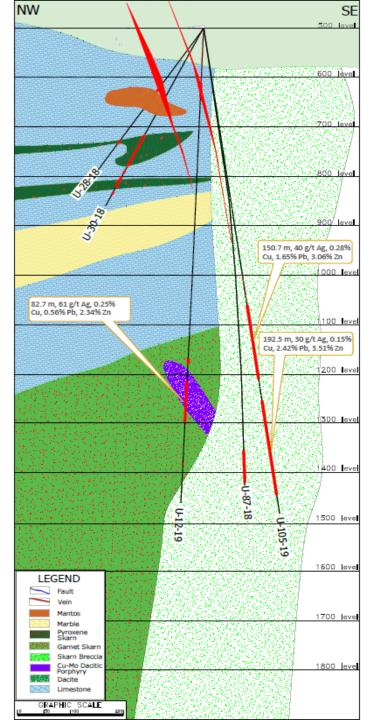


Figure 1 – Plan view of drill hole and section line locations

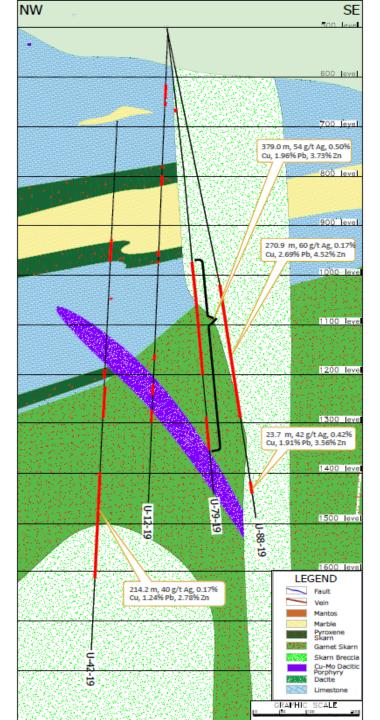
## Figure 2 – Cross Section 1

Details of intervals for drill holes not described in this current release are available in previous press releases



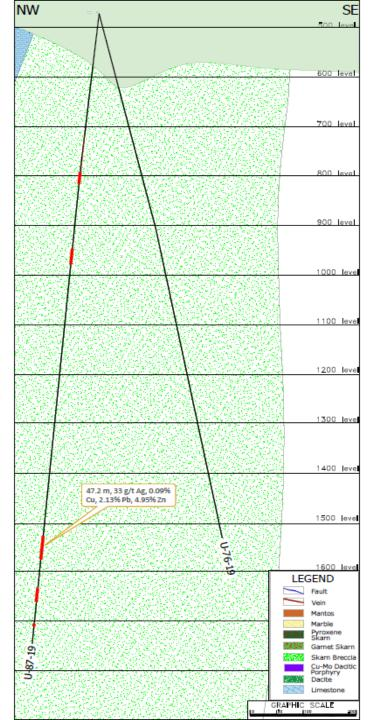
## Figure 3 – Cross Section 12

Details of intervals for drill holes not described in this current release are available in previous press releases



## Figure 4 – Cross Section 13

Details of intervals for drill holes not described in this current release are available in previous press releases



## Figure 5 – Cross Section 14

Details of intervals for drill holes not described in this current release are available in previous press releases

